

#### **Mini-Mart**

RULES: USPSA Handgun Competition Rules, current edition COURSE DESIGNER: Mike Knupp—Modifications by US Design Team

**START POSITION:** Standing behind counter, both wrists above respective shoulders, loaded gun and magazines to be used on the shelf under the counter as per ready condition in rule 8.1.1 and 8.1.2. Gun must be on its side - not propped up by any artificial means. Magazines may be flat or on edge on the shelf. Neither the gun nor the magazines may extend beyond the open edge of the shelf.

#### **STAGE PROCEDURE**

Upon start signal, from behind the counter engage T1-T3 with only two rounds per target. Then make a mandatory reload with a magazine taken from the shelf and from behind the counter engage T1-T3 with only two rounds per target.

#### **SCORING**

SCORING: Virginia Count, 12 rounds, 60 points

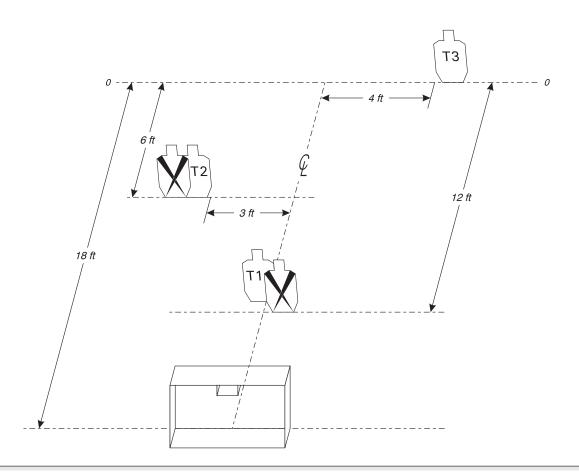
TARGETS: 3 Metric SCORED HITS: Best 4/paper START - STOP: Audible - Last shot

PENALTIES: Per current edition of USPSA Handgun

Competition Rules

Failure to perform mandatory reload will result in one procedural penalty per

shot fired.



**SETUP NOTES:** Set paper targets to 5 feet high at shoulders. The "counter" can consist of saw horses. The shelf can be an opened cardboard box nailed to the underside of planking or boards. Have a replacement handy. Counter is 4 feet high by 8 feet wide by 2 feet deep.



Shelf is 12 inches wide by 12 inches deep by 6 inches high. The edge of the no-shoot's non-scoring border is touching the A-zone perforation of T1. This edge is also used to center the target array on center line. The top of the no-shoot is even with the shoulder of the target.

#### CM 99-21 Mini Mart

#### **Written Stage Briefing**

Mini Mart is a 12-round, 60-point Virginia Count Classifier course. There are three Metric targets. The best four hits per target will score. The start signal is audible.

The start position is standing behind the counter, both wrists above respective shoulders, loaded gun and all magazines to be used on the shelf under the counter. Gun must be on its side - not propped up by any artificial means. Neither the gun nor the magazines may extend beyond the open edge of the shelf. PCC: Loaded carbine and all magazines to be used are placed on top of the counter. Gun must be on its side, pointed downrange - not propped up by any artificial means. Neither the gun nor the magazines may extend beyond the rear edge of the counter.

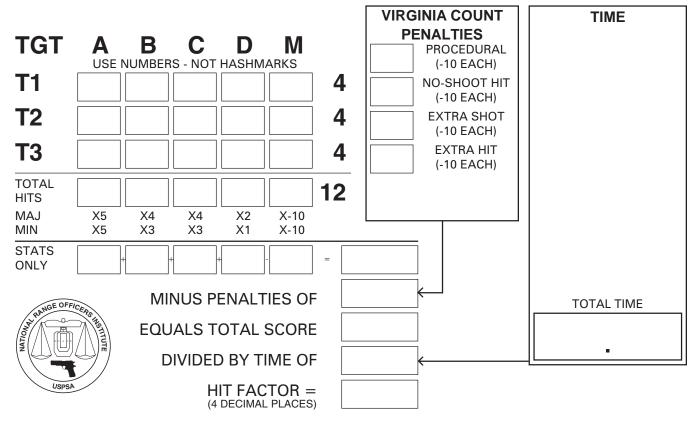
Stage Procedure: Upon start signal, from behind the counter engage T1-T3 with only two rounds per target, then make a mandatory reload, then from behind the counter engage T1-T3 with only two rounds per target.





## CM 99-21

### Mini-Mart



Shooter:						REMAR	KS	
SHOOTER NUMBER	Open	Lim.	Lim. 10	Prod.	Rev.	Sing. St.	MAJOR	minor
	NAME					USPSA #		

### **Hunting Turtles**

**SCORING**: This is a 16 round, 80 point, Virginia course of fire.

**TARGETS**: 4 IPSC targets

SCORED HITS: Best 4 per IPSC target

**START-STOP**: Audible - Last shot

**PENALTIES**: Per the current edition of the USPSA Rule Book.

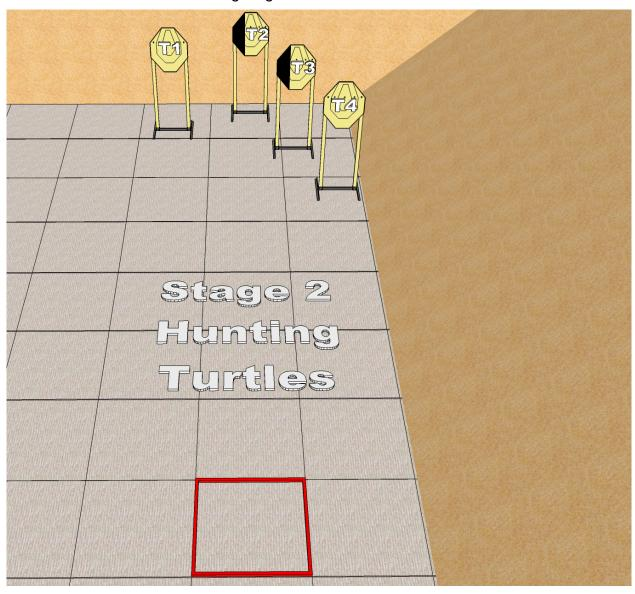
**STARTING POSITION:** Facing downrange, inside shooting area and wrists below belt.

Handgun is loaded and holstered.

PCC is facing downrange inside shooting area. PCC is loaded, held in both hands, stock touching belt and muzzle pointed downrange.

**STAGE PROCEDURE**: Upon start signal, engage T1-T4 with two (2) rounds each, perform a Mandatory Reload and engage T1-T4 with two (2) rounds each Weak Hand/Shoulder only from within the shooting area.

Are there any questions?



# **Hunting Turtles**

<b>TGT</b>	A C D M		
	USE NUMBERS - NOT HASH MARKS	VIRGINIA COUNT PENALTIES	TIME
<b>T1</b>	4	PROCEDURAL (-10 EACH)	
<b>T2</b>	4	NO-SHOOT HIT	
<b>T3</b>	4	(-10 EACH)	
<b>T4</b>		EXTRA SHOT (-10 EACH)	
TOTAL HITS		EXTRA HIT (-10 EACH)	
MAJ MIN	X5 X4 X2 X-10 X5 X3 X1 X-10		
STATS ONLY			
	MINUS PENALTIES OF		
	EQUALS TOTAL SCORE		TOTAL TIME
	DIVIDED BY TIME OF		•
	HIT FACTOR = (3 DECIMAL PLACES)		

SHOOTER NUMBER	Open Limited	L-10 SS	Prod	Carry Optics	PCC	Revolver	MAJOR	minor
	NAME					USPSA #		

## **Giant Eagle Has No Meat**

**SCORING**: This is a 16 round, 80 point, Virginia course of fire.

**TARGETS**: 4 USPSA targets

SCORED HITS: Best 4 per USPSA target

START-STOP: Audible - Last shot

**PENALTIES**: Per the current edition of the USPSA Rule Book.

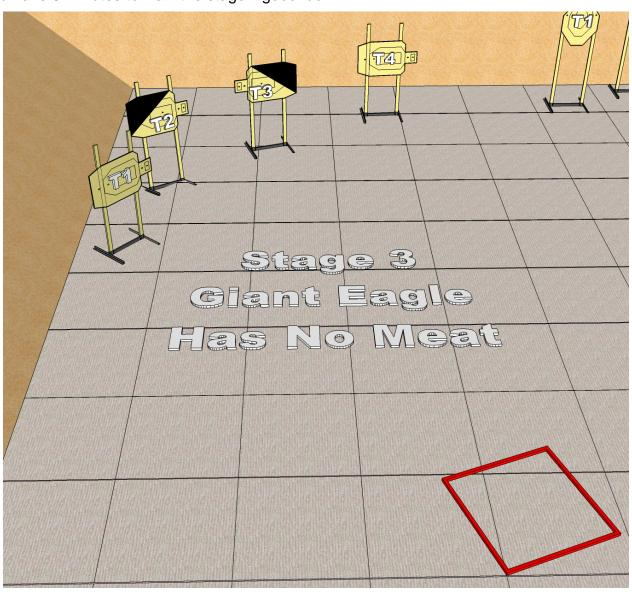
**STARTING POSITION:** Facing downrange, inside shooting area and wrists below belt.

Handgun is loaded and holstered.

PCC is facing downrange inside shooting area. PCC is loaded, held in both hands, stock touching belt and muzzle pointed downrange.

**STAGE PROCEDURE**: Upon start signal, engage T1-T4 with two (2) rounds each, perform a Mandatory Reload and engage T1-T4 with two (2) rounds each Strong Hand/Shoulder only from within the shooting area.

Are there any questions?



# **Giant Eagle Has No Meat**

<b>TGT</b>	A C D M		
_	USE NUMBERS - NOT HASH MARKS	VIRGINIA COUNT PENALTIES	TIME
T1	4	PROCEDURAL (-10 EACH)	
T2	4	NO-SHOOT HIT	
T3 T4	4	EXTRA SHOT (-10 EACH)	
TOTAL HITS	16	EXTRA HIT (-10 EACH)	
MAJ MIN	X5 X4 X2 X-10 X5 X3 X1 X-10		
STATS ONLY	=		
	MINUS PENALTIES OF		
	EQUALS TOTAL SCORE		TOTAL TIME
	DIVIDED BY TIME OF		•
	HIT FACTOR = (3 DECIMAL PLACES)		

SHOOTER NUMBER	Open Lim	nited	L-10	SS	Prod	<b>Carry Optics</b>	PCC	Revolver	MAJOR	minor
	NAME							USPSA#		

### Which Way To Go?

SCORING: This is a 22 round, 110 point, Comstock course of fire.

**TARGETS**: 10 USPSA targets, 2 USPSA Poppers **SCORED HITS:** Best 2 per USPSA, steel down = 1A

START-STOP: Audible - Last shot

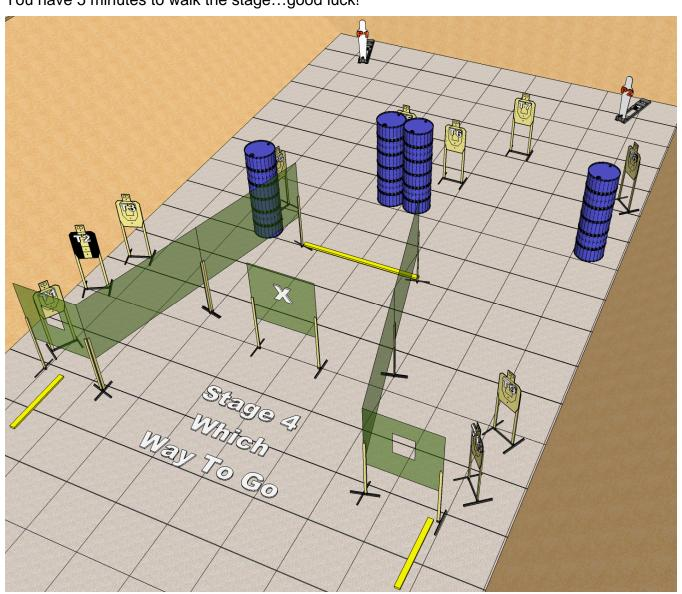
**PENALTIES**: Per the current edition of the USPSA Rule Book.

**STARTING POSITION:** Standing with Strong hand on mark. Handgun is loaded and holstered.

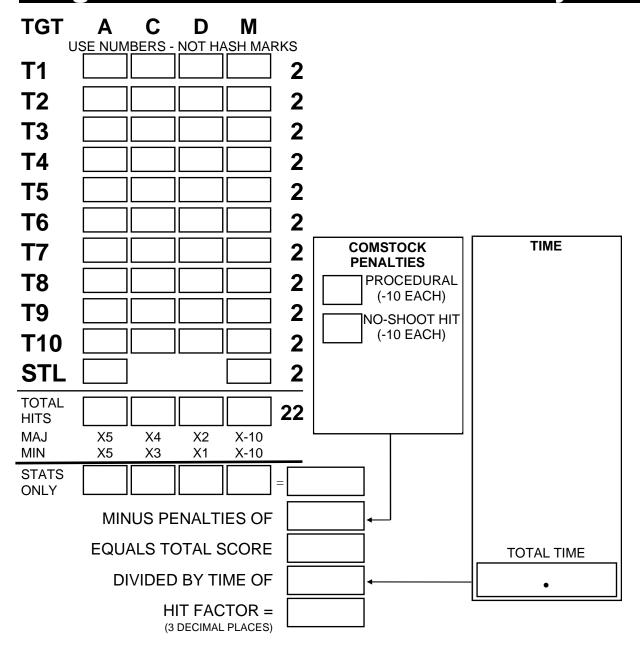
PCC is facing downrange. PCC is loaded, held in both hands, stock on shoulder and muzzle touching mark.

STAGE PROCEDURE: Upon start signal, engage targets from within the shooting area.

Are there any questions?



## Which Way To Go?



SHOOTER NUMBER	Open	Limited	L-10	SS	Prod	<b>Carry Optics</b>	PCC	Revolver	MAJOR	minor
	NAME	≣						USPSA #		

## Stage 5 Popper Field

**SCORING**: This is a 24 round, 120 point, Comstock course of fire.

TARGETS: 8 USPSA targets, 5 USPSA Poppers and 3 USPSA Mini Poppers

**SCORED HITS:** Best 2 per USPSA, steel down = 1A

START-STOP: Audible - Last shot

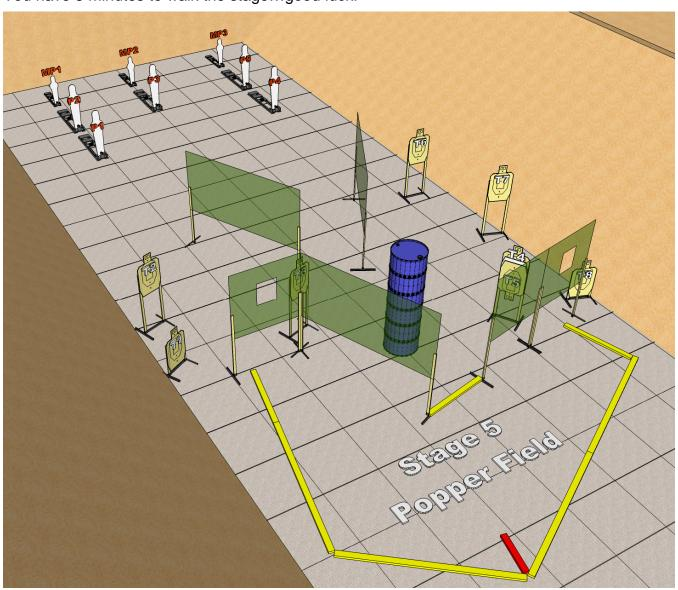
**PENALTIES**: Per the current edition of the USPSA Rule Book.

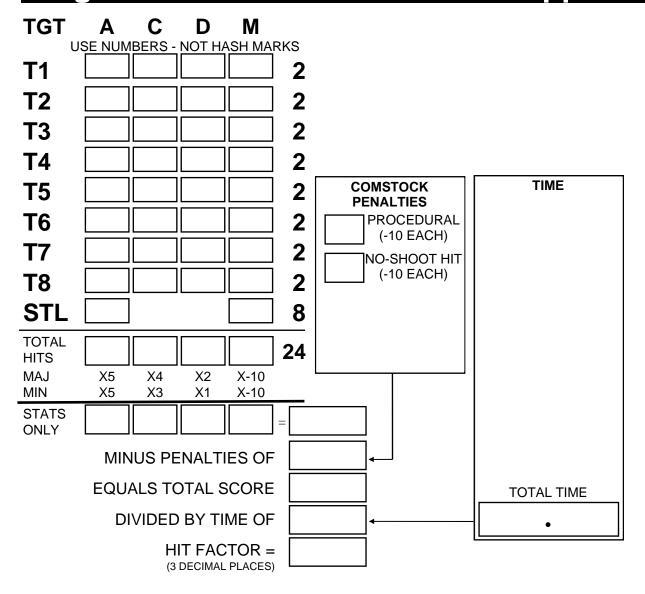
**STARTING POSITION:** Standing with feet on opposite sides of start stick and wrists below belt. Handgun is loaded and holstered.

PCC is standing with feet on opposite sides of start stick. PCC is loaded, held in both hands, stock touching belt and muzzle pointed at barrels.

STAGE PROCEDURE: Upon start signal, engage targets from within the shooting area.

Are there any questions?





SHOOTER NUMBER	Open Limited	L-10 S	SS Prod	Carry Optics	PCC Revolver	MAJOR	minor
	NAME				USPSA # <sub>_</sub>		

### 2020 Kickoff Blazer

**SCORING**: This is a 32 round, 160 point, Comstock course of fire.

**TARGETS**: 16 USPSA targets

**SCORED HITS:** Best 2 per USPSA **START-STOP**: Audible - Last shot

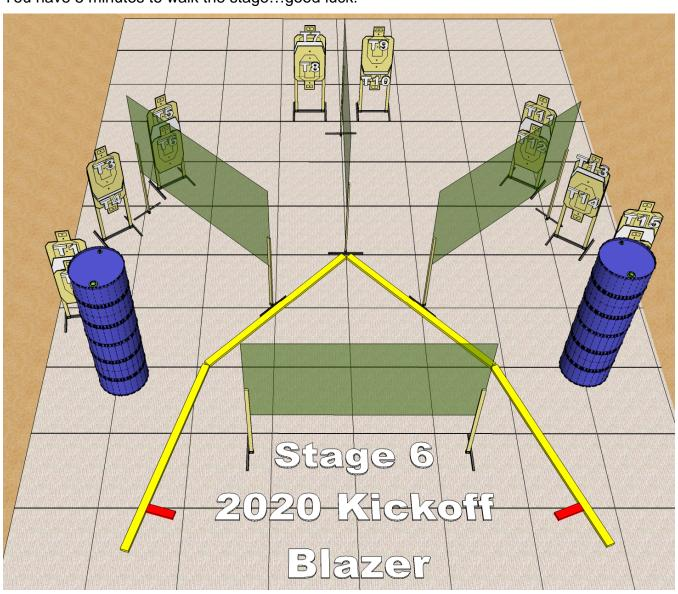
**PENALTIES**: Per the current edition of the USPSA Rule Book.

**STARTING POSITION:** Standing with toes touching fault line on opposite sides of either start stick and wrists below belt. Handgun is loaded and holstered.

PCC is standing with toes touching fault line on opposite sides of either start stick. PCC is loaded, held in both hands, stock touching belt and muzzle pointed downrange.

STAGE PROCEDURE: Upon start signal, engage targets from within the shooting area.

Are there any questions?



TGT	<b>A</b> JSE NUM	C BERS -	<b>D</b> NOT H <i>A</i>	<b>M</b> ASH MA	RKS			
<b>T1</b>					2			
<b>T2</b>					2			
<b>T3</b>					2			
<b>T4</b>					2			
<b>T5</b>					2			
<b>T6</b>					2			
<b>T7</b>					2			
<b>T8</b>					2			
<b>T9</b>					2			
T10					2			
T11					2			
T12					2	COMS <sup>-</sup> PENAL		TIME
T13					2		CEDURAL 0 EACH)	
T14					2	NO-S	зноот ніт	
T15					2		0 EACH)	
T16					2			
TOTAL HITS					32			
MAJ MIN	X5 X5	X4 X3	X2 X1	X-10 X-10	•			
STATS ONLY				77.10	=			
OINLT		US PE	······· NALTI	ES OF	<u> </u>			
		ALS TO						TOTAL TIME
		VIDED			-	<del></del>		- TOTAL TIME
				TOR =	<u> </u>			
				PLACES)				

SHOOTER NUMBER	Open Limited	L-10	SS Prod	<b>Carry Optics</b>	PCC Revolver	MAJOR	minor
	NAME				USPSA#		

## Stage 7 Tuxes For Us

SCORING: This is a 21 round, 105 point, Comstock course of fire.

**TARGETS**: 9 USPSA targets, 3 USPSA Mini Poppers. **SCORED HITS**: Best 2 per USPSA, steel down = 1A

**START-STOP**: Audible - Last shot

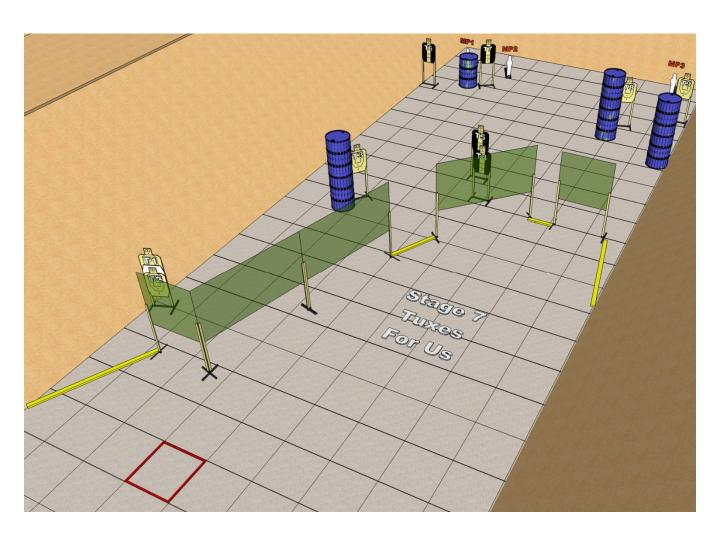
**PENALTIES**: Per the current edition of the USPSA Rule Book.

**STARTING POSITION:** Standing in Start box with wrists below belt. Handgun is loaded and holstered.

PCC is standing in Start box. PCC is loaded, held in both hands, stock touching belt and muzzle pointed downrange.

**STAGE PROCEDURE**: Upon start signal, step out of the box and engage targets from within the shooting area. The Start Box is NOT part of the shooting area.

Are there any questions?



**Tuxes For Us** 

TGT	A SE NUM	C	D	M	DIVO		
<b>T1</b>	SE NOIV	IDEKS -	NOTH	ASH WA	2		
<b>T2</b>					2		
<b>T</b> 3					2		
<b>T4</b>					2		
<b>T5</b>					2		
<b>T6</b>					2	COMSTOCK PENALTIES	TIME
<b>T7</b>					2	PROCEDURAL (-10 EACH)	
<b>T8</b>					2	NO-SHOOT HIT	
<b>T9</b>					2	(-10 EACH)	
STL					3		
TOTAL HITS					21		
MAJ MIN	X5 X5	X4 X3	X2 X1	X-10 X-10			
STATS ONLY					=		
	MIN	NUS PE	ENALT	IES OF			
	EQU	ALS TO	OTAL S	CORE			TOTAL TIME
	DI	IVIDED	BY TI	ME OF		•	•
				TOR =			

SHOOTER NUMBER	Open	Limited	L-10	SS	Prod	<b>Carry Optics</b>	PCC	Revolver	MAJOR	minor
	   NAME	<b>=</b>						_ USPSA #		