
PROFESSION CM 20-03

Deja Vu All Over Again

Scoring: Comstock course of fire
Targets: 4 USPSA cardboard targets 2 full size & 2 mini
USPSA Poppers
Rounds: 12
Condition: Loaded and holstered
Start Position: Standing anywhere in shooting area, wrists below belt. PCC stock on belt generally downrange.
The start is audible
Procedure: Engage targets from within the shooting area.



CM 20-03 Déjà vu All Over Again

Written Stage Briefing

Déjà vu All Over Again is a 12 round, 60-point, Comstock Classifier course. There are 4 USPSA targets, 2 USPSA Poppers, and 2 USPSA Mini-Poppers.

The handgun start position is standing anywhere in the shooting area, wrists below belt, handgun loaded and holstered.

The PCC start position is standing anywhere in the shooting area, loaded PCC held in both hands, safety on, stock on belt, muzzle generally downrange.

On the audible start signal, engage targets as available from within the shooting area.



3 Apiece

SCORING: This is a 24 round, 120 point, Comstock course of fire.

TARGETS: 7 USPSA targets, 2 IPSC Poppers and 1 USPSA Mini Popper.

SCORED HITS: Best 3 per USPSA, steel down = 1A

START-STOP: Audible - Last shot

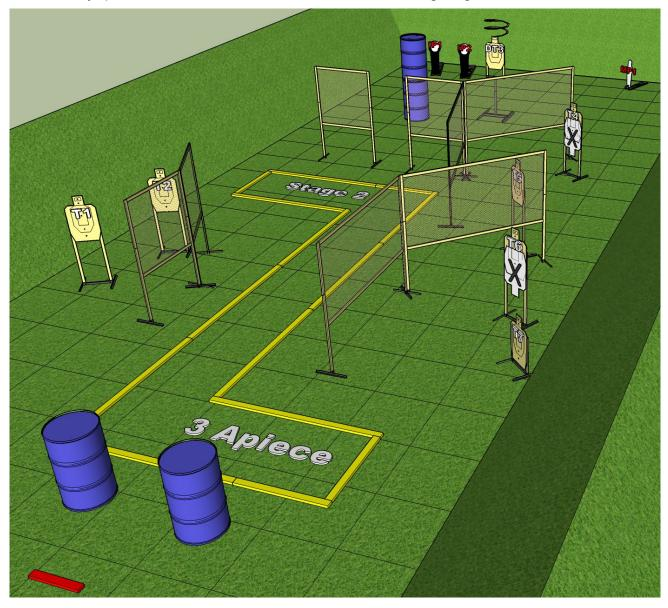
PENALTIES: Per the current edition of the USPSA Rule Book.

STARTING POSITION: Facing downrange, with both feet touching Start. Handgun is unloaded and holstered. All ammo is placed on one or both barrels.

PCC is facing downrange with both feet touching Start Stick. PCC is unloaded, held in both hands, stock touching belt and muzzle pointed downrange. All ammo is placed on one or both barrels.

STAGE PROCEDURE: Upon start signal, engage targets from within the shooting area. IP2 activates Drop Turner DT3, a disappearing target and misses will incur No Penalty Misses (NPMs). IP1 & IP2 are protected by partial Hard Cover.

Are there any questions? You have 5 minutes to walk the stage...good luck!





SCORING: This is a 20 round, 100 point, Comstock course of fire.

TARGETS: 8 USPSA targets, 1 USPSA Popper and 3 USPSA Mini Poppers.

SCORED HITS: Best 2 per USPSA, steel down = 1A

START-STOP: Audible - Last shot

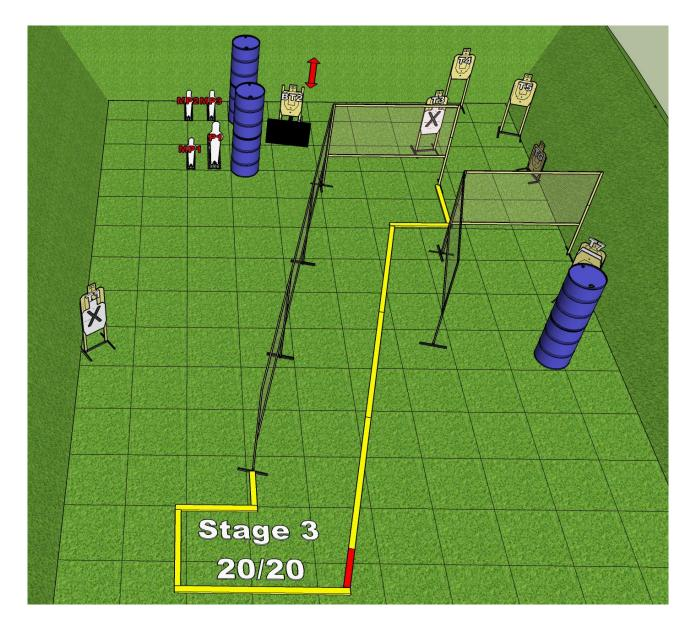
PENALTIES: Per the current edition of the USPSA Rule Book.

STARTING POSITION: Facing downrange, with both feet touching Start Stick. Handgun is loaded and holstered.

PCC is facing downrange with both feet touching Start Stick. PCC is loaded with safety on, held in both hands, stock touching belt and muzzle pointed downrange.

STAGE PROCEDURE: Upon start signal, engage targets from within the shooting area. P1 activates Bobber Target BT2 which remains visible at rest.

Are there any questions?



Blazing 8's

SCORING: This is a 24 round, 120 point, Comstock course of fire.

TARGETS: 12 USPSA targets

SCORED HITS: Best 2 per USPSA

START-STOP: Audible - Last shot

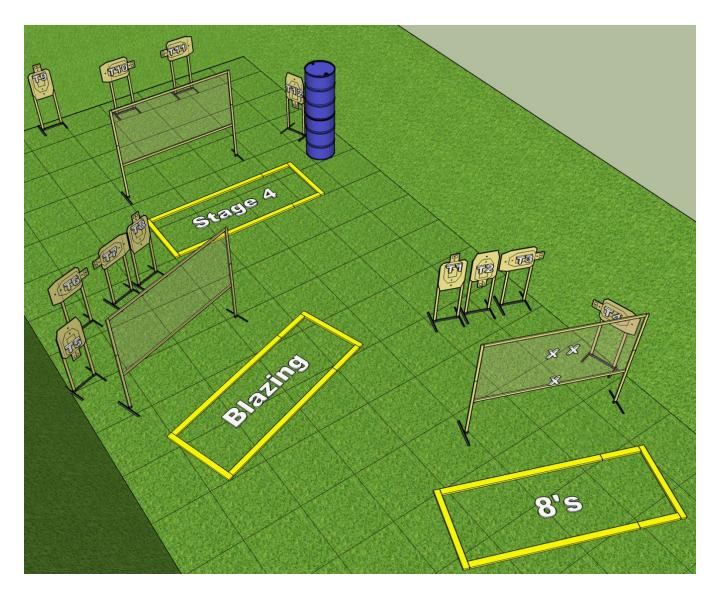
PENALTIES: Per the current edition of the USPSA Rule Book.

STARTING POSITION: Facing downrange, with both hands touching marks. Handgun is loaded and holstered.

PCC is facing downrange. PCC is loaded with safety on, held in both hands, stock touching belt and muzzle touching the bottom mark.

STAGE PROCEDURE: Upon start signal, engage targets from within the shooting area.

Are there any questions?



SCORING: This is a 22 round, 110 point, Comstock course of fire.

TARGETS: 11 USPSA targets

SCORED HITS: Best 2 per USPSA

START-STOP: Audible - Last shot

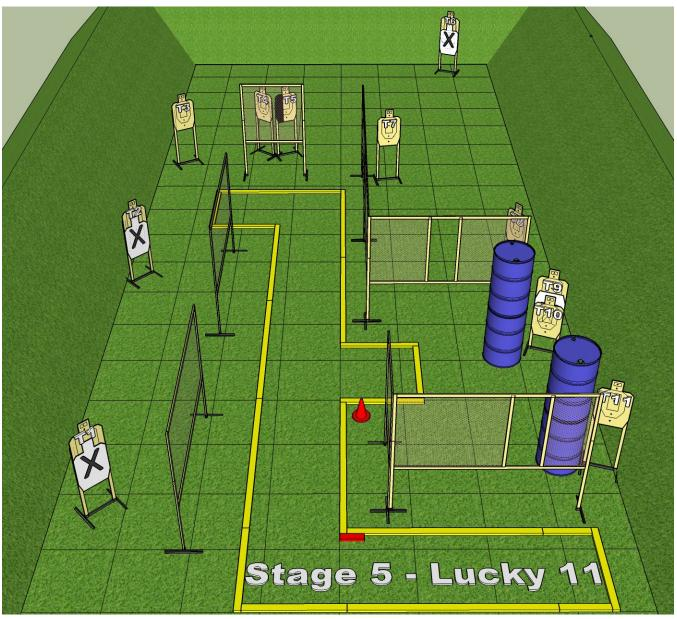
PENALTIES: Per the current edition of the USPSA Rule Book.

STARTING POSITION: Facing downrange, with both feet touching Start Stick. Handgun is loaded and holstered.

PCC is facing downrange with both feet touching Start Stick. PCC is loaded with safety on, held in both hands, stock touching belt and muzzle pointed at cone.

STAGE PROCEDURE: Upon start signal, engage targets from within the shooting area.

Are there any questions?



SCORING: This is a 29 round, 145 point, Comstock course of fire.

TARGETS: 13 IPSC targets, 1 USPSA Popper and 2 USPSA Mini Poppers.

SCORED HITS: Best 2 per USPSA, steel down = 1A

START-STOP: Audible - Last shot

PENALTIES: Per the current edition of the USPSA Rule Book.

STARTING POSITION: Facing downrange, with hands touching Start Stick. Handgun is loaded and holstered.

PCC is loaded with safety on, held in both hands, stock touching belt and muzzle touching Start Stick.

STAGE PROCEDURE: Upon start signal, engage targets from within the shooting area.

Are there any questions?

