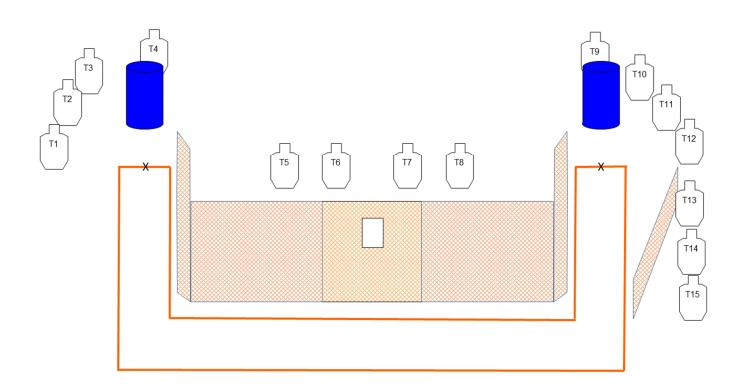


Stage 2

RULES: Practical Shooting Handbook, Latest Edition COURSE DESIGNER: Ed Henry

START POSITION: Standing erect with Handgun is loaded and holstered as per ready condition in rule 8.1.1 or 8.1.2.

STAGE PROCEDURE	SCORING		
On signal, draw and engage T1-T15 with two (2) rounds	SCORING:	Comstock, 30 rounds, 150 points	
each.	TARGETS:	15 IPSC	
Be careful of your muzzle on retreat!	SCORED HITS:	Best 2 per IPSC, steel down = $1A$	
All walls extend vertically to infinity.	START-STOP:	Audible - Last shot	
	PENALTIES:	Procedural10	
		Miss10	



SETUP NOTES: T4 & T9 are only visible from the opposing ends of the shooting area. Minimize the distance down the hallways! No more than two lengths of Fault Line. **RO NOTES**: Watch the 180 on retreat!

Criss-Cross

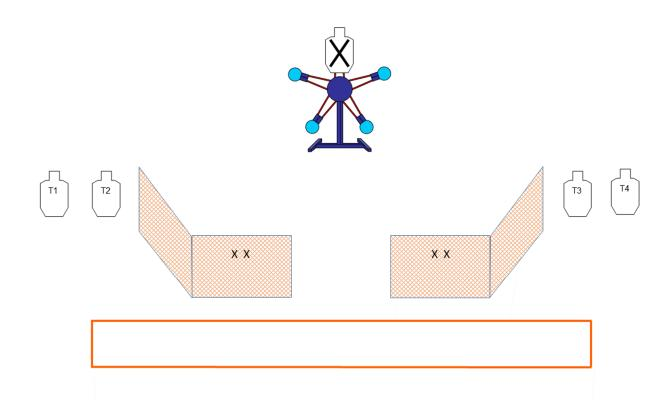
Stage 3

Big Head

RULES: Practical Shooting Handbook, Latest Edition COURSE DESIGNER: Ed Henry

STACE DDOCEDUDE	SCODINC	
condition in rule 8.1.1 or 8.1.2.		
START POSITION: Start with hands touching either set of marks. Handgun is loaded and holstered as per ready		

STAGE PROCEDURE		SCORING
On signal, draw engage T1 – T4 with two (2) rounds each	SCORING:	Comstock, 13 rounds, 65 points
and knock down plates P1 – P5.	TARGETS:	4 IPSC, 5 Plates
Steel plate in front of Texas Star is a No Shoot.	SCORED HITS:	Best 2 per IPSC, steel down = $1A$
All walls extend vertically to infinity.	START-STOP:	Audible - Last shot
	PENALTIES:	Procedural10
		No-shoot hit10
		Miss10



SETUP NOTES: Texas Star is set a minimum of 8 yards from forward Fault Line. Side walls actually go straight back! Far enough to prevent engagement of Texas Star from far ends of shooting area where only the paper targets can be engaged. **RO NOTES**: Watch for Foot Faults.

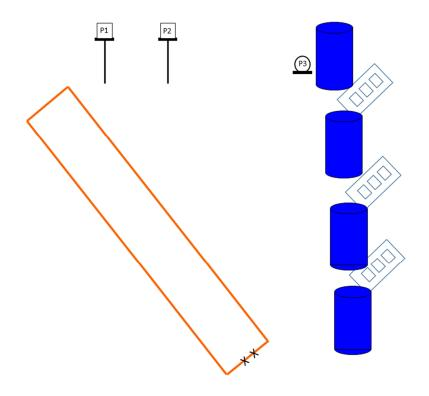
Stage 4

Little Head

RULES: Practical Shooting Handbook, Latest Edition COURSE DESIGNER: Ed Henry

START POSITION: Toes on marks standing outside shooting area with thumbs on ears and fingers wiggling (Tactical Moose). Handgun is loaded and holstered as per ready condition in rule 8.1.1 or 8.1.2.

	1 1	
STAGE PROCEDURE	SCORING	
On signal, engage 8" plates P1 & P2 from marks ONLY!	SCORING:	Comstock, 21 rounds, 105 points
Then, enter shooting area and engage head targets T1 – T9	TARGETS:	9 IPSC heads
with two (2) rounds each and knock down plate P3.	SCORED HITS:	Best 2 per IPSC, steel down = $1A$
Backers around head targets are No Shoots.	START-STOP:	Audible - Last shot
Any cussing will be fined \$0.25 per word in lieu of a	PENALTIES:	Procedural10
Procedural, to be donated to a worthy charity.		No-shoot hit10
		Miss10



SETUP NOTES: P1 & P2 are 50' from starting marks. P3 is 30' from nearest Fault Line. Drawing NOT to scale! **RO NOTES**: Watch for Foot Faults.