

Times Two



RULES: Practical Shooting Handbook, Latest Edition COURSE DESIGNER: US Design Team

START POSITION: Standing in either Box A or Box B, both arms hanging relaxed at sides. Handgun is loaded and holstered as per ready condition in rule 8.1.1 and 8.1.2.

STAGE PROCEDURE

From Box A engage only T1-T3 with two rounds each. From Box B engage only T4-T6 with two rounds each. Start in either Box A or Box B. Upon start signal, from the starting box engage the appropriate targets. Move to the remaining box and engage the appropriate targets.

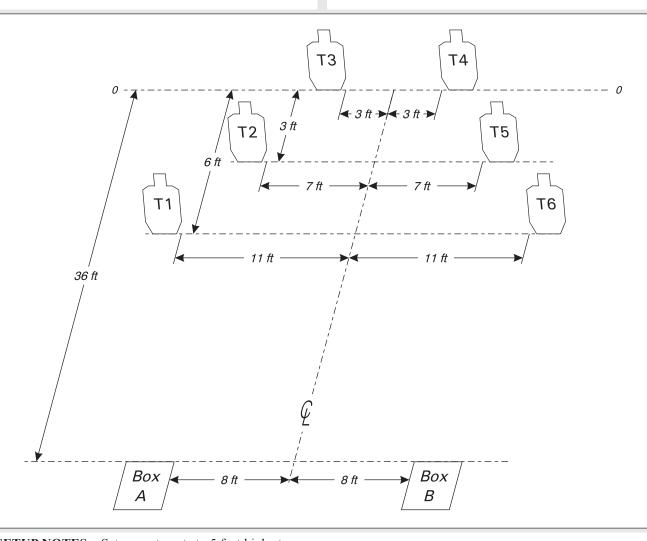
SCORING

SCORING: Comstock, 12 rounds, 60 points

TARGETS: 6 IPSC SCORED HITS: Best 2/paper START - STOP: Audible - Last shot

PENALTIES: Per current edition USPSA Practical

Shooting Handbook.



SETUP NOTES: Set paper targets to 5 feet high at shoulders. Shooting boxes are 3 feet by 3 feet.



RULES: Practical Shooting Handbook, Latest Edition COURSE DESIGNER: Jeff Cooper

START POSITION: Standing in Box A, back to targets, toes of both feet against rear of fault line of Box A, both wrists above respective shoulders. Handgun is loaded and holstered as per ready condition in rule 8.1.1 and 8.1.2.

STAGE PROCEDURE

Upon start signal, turn then draw and from Box A engage T1-T3 with only two rounds per target, then perform a mandatory reload and from Box A engage T1-T3 with only two rounds per target.

SCORING

SCORING: Virginia Count, 12 rounds, 60 points

TARGETS: 3 IPSC SCORED HITS: Best 4/paper

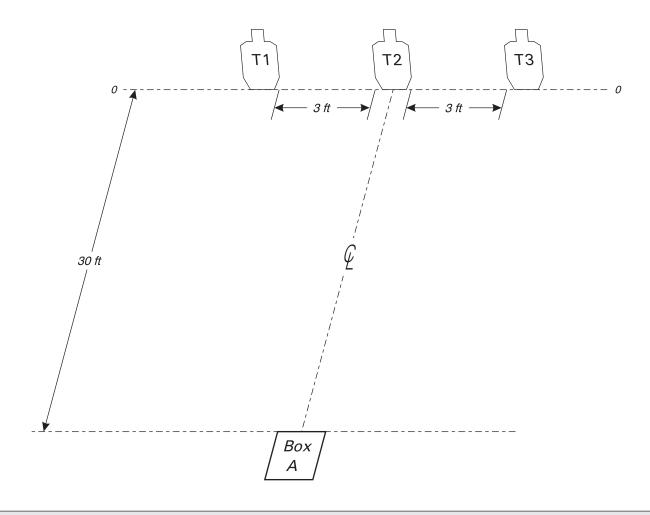
START - STOP: Audible - Last shot

PENALTIES: Per current edition USPSA Practical

Shooting Handbook.

Failure to perform mandatory reload will result in one procedural penalty

per shot fired.



SETUP NOTES: Set targets to 5 feet high at shoulders. Shooting box is 3 feet by 3 feet.





CM 99-42

Fast'n Furious

RULES: Practical Shooting Handbook, Latest Edition COURSE DESIGNER: Desert Sportsman PS—Mods. by US Design Team

START POSITION: Standing in Box A facing barricade with both arms hanging relaxed at sides. Handgun is loaded and holstered as per ready condition in rule 8.1.1 and 8.1.2.

STAGE PROCEDURE

Upon start signal, from Box A, engage only PP1, PP2, T1, and T2 from left side of barricade, make a mandatory reload, and from Box A, engage only PP3, PP4, T3, and T4 from the right side of barricade.

Competitor may begin on either side of the barricade.

SCORING

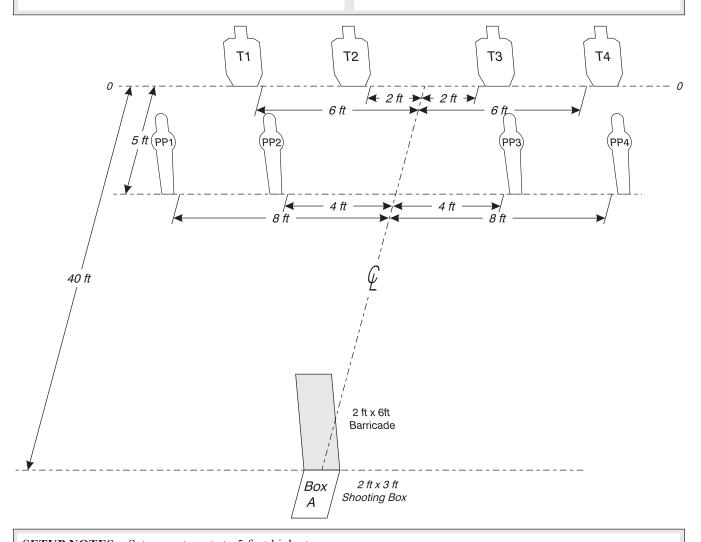
SCORING: Comstock, 12 rounds, 60 points TARGETS: 4 IPSC, 4 Pepper poppers SCORED HITS: Best 2/paper, KD = 1 A START - STOP: Audible - Last shot

PENALTIES: Per current edition USPSA Practical

Shooting Handbook.

Failure to perform mandatory reload will result in one procedural penalty for

each shot fired.



SETUP NOTES: Set paper targets to 5 feet high at shoulders.





CM 99-62

Bang and Clang

RULES: Practical Shooting Handbook, Latest Edition COURSE DESIGNER: Mike Martin

START POSITION: Standing in Box A facing targets with both wrists above respective shoulders. Handgun is loaded and holstered as per ready condition in rule 8.1.1 and 8.1.2.

STAGE PROCEDURE

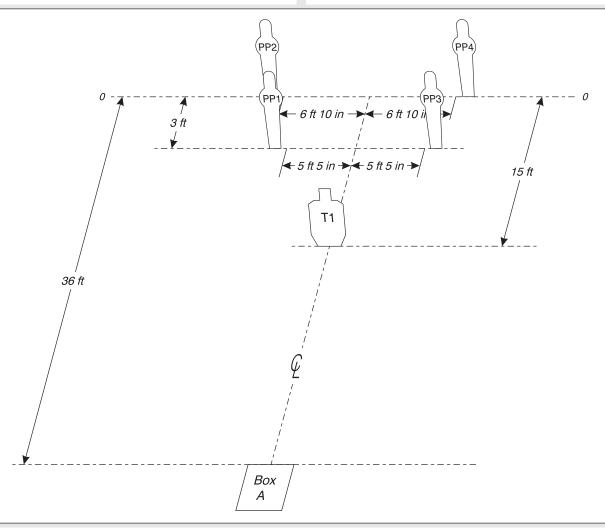
Upon start signal, from Box A, engage T1 and PP1-PP4.

SCORING

SCORING: Comstock, 6 rounds, 30 points TARGETS: 1 IPSC, 4 Pepper poppers SCORED HITS: Best 2/paper, KD = 1 A START - STOP: Audible - Last shot

PENALTIES: Per current edition of USPSA Practical

Shooting Handbook.



SETUP NOTES: Box A is 3 feet by 3 feet. Set T1 to 5 feet high at shoulders.



Box, Box, Wall??

COURSE DESIGNER: Bud Connolly **RULES:** Practical Shooting Handbook, Latest Edition

START POSITION: Standing in Box with hands relaxed at sides. Handgun is loaded and holstered as per ready condition in rule 8.1.1 or 8.1.2.

STAGE PROCEDURE

On Signal, draw and engage T1-T4 from Box A only. Move to Box B and engage T5-T8 only. Move to barrels and engage T9-T12.

SCORING

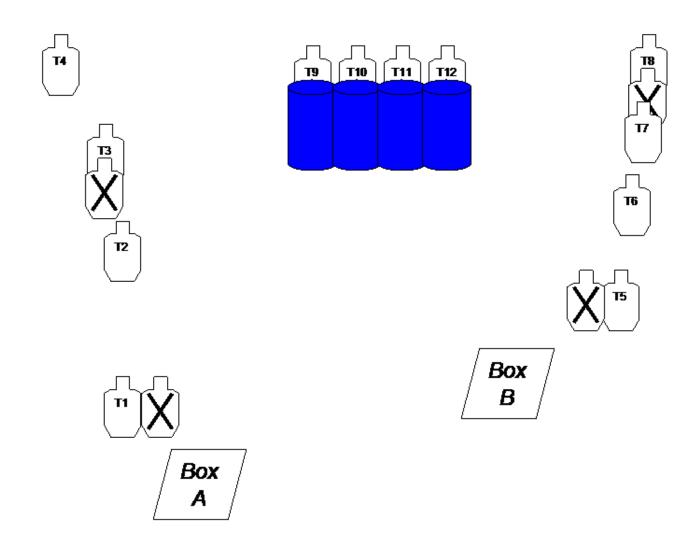
SCORING: Comstock, 24 rounds, 120 points

TARGETS: 12 IPSC

SCORED HITS: Best 2 per IPSC, steel down = 1A

START-STOP: Audible - Last shot **PENALTIES:** Procedural. -10 No-shoot hit. -10

Miss. -10



SETUP NOTES: T1 & T5 (with No Shoots) are set as close to Box A & B respectively as possible without blocking remaining targets. T9-T12 are behind barrels on angle stands. Box A is right hand box from Stage 1 -CM 99-10. Box B is box from Stage 2 - CM 99-11.

RO NOTES: Watch for foot faults.